# **DISTRICT 43 SMALL BUSINESS UPDATE**



#### July 2024

District 43 DBE, SB, and DVBE Participation at a glance:

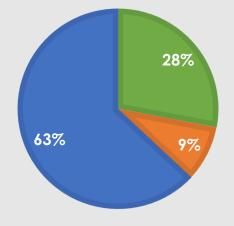
#### FEDERAL MAJOR CONSTRUCTION CONTRACTS TOTAL \$0.00

■ DBE 0% ■ Non-DBE 0%

0%

#### STATE CONTRACTS AND PROCUREMENT TOTAL \$6,038,218

- ■SB 28%
- DVBE 9%
- Non-SB/DVBE 63%



#### FEDERALLY-FUNDED CONTRACTS:

#### MAJOR CONSTRUCTION

District 43 federally-funded major construction contracts for Federal Fiscal YTD: October 1, 2023 to May 31, 2024:

Awarded contracts: 0, totaling \$0

Total DBE commitment: \$0 (**0%**)

#### **ARCHITECTURAL AND ENGINEERING (A&E)**

District 43 federally-funded A&E contracts for Federal Fiscal YTD: October 1, 2023 to Current:

Awarded contracts: 0, totaling \$0

Total DBE commitment: \$0 (0%)

#### STATE-FUNDED CONTRACTS AND PROCUREMENT:

Contracting and procurement awards for 3<sup>rd</sup> Quarter State fiscal year have reached a total of **\$6,038,218**.

Small Business (SB) participation 28%

Disabled Veteran Business Enterprise (DVBE) participation 9%

Contracts — total awarded: \$6,006,242

SB participation: \$1,679,996 (**28%**)

DVBE participation: \$539,997 (9%)

Procurement — total awarded: \$31,976

SB participation: \$328 (1%)

DVBE participation: \$0 (0%)

#### LOOK AHEAD REPORTS

Construction: <u>http://ppmoe.dot.ca.gov/des/oe/contractor-info.html</u>

A&E: <u>https://dot.ca.gov/programs/procurement-and-</u> <u>contracts/ae-contract-information</u>

# **DISTRICT 59 SMALL BUSINESS UPDATE**

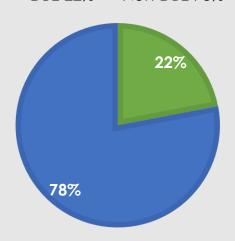


### July 2024

District 59 DBE, SB, and DVBE Participation at a glance:

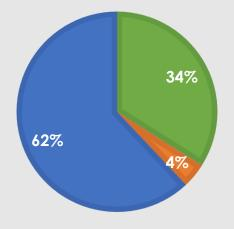


■ DBE 22% ■ Non-DBE 78%



STATE CONTRACTS AND PROCUREMENT TOTAL \$14,277,323

- ∎SB 34%
- DVBE 4%
- Non-SB/DVBE 62%



### FEDERALLY-FUNDED CONTRACTS:

#### MAJOR CONSTRUCTION

District 59 federally-funded major construction contracts for Federal Fiscal YTD: October 1, 2024 to May 31, 2024:

Awarded contracts: 4, totaling \$86,000,000

Total DBE commitment: \$18,640,000 (22%)

## ARCHITECTURAL AND ENGINEERING (A&E)

District 59 federally-funded A&E contracts for Federal Fiscal YTD: October 1, 2023 to Current:

Awarded contracts: 6, totaling \$102,200,000

Total DBE commitment: \$21,744,000 (21%)

# STATE-FUNDED CONTRACTS AND PROCUREMENT:

Contracting and procurement awards for 3<sup>rd</sup> Quarter State fiscal year have reached a total of **\$14,277,323**.

Small Business (SB) participation 34%

Disabled Veteran Business Enterprise (DVBE) participation 4%

Contracts — total awarded: \$9,791,087 SB participation: \$4,375,182 (45%) DVBE participation: \$462,956 (5%) Procurement — total awarded: \$4,486,235 SB participation: \$470,520 (11%) DVBE participation: \$145,476 (3%)

## LOOK AHEAD REPORTS

Construction: <u>http://ppmoe.dot.ca.gov/des/oe/contractor-info.html</u>

A&E: <u>https://dot.ca.gov/programs/procurement-and-</u> <u>contracts/ae-contract-information</u>