# **DISTRICT 43 SMALL BUSINESS UPDATE**



### September 2024

District 43 DBE, SB, and DVBE Participation at a glance:

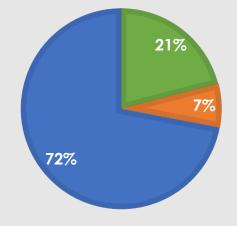
#### FEDERAL MAJOR CONSTRUCTION CONTRACTS TOTAL \$0.00

■ DBE 0% ■ Non-DBE 0%

0%

#### STATE CONTRACTS AND PROCUREMENT TOTAL \$7,934,381

- ■SB 21%
- DVBE 7%
- Non-SB/DVBE 72%



### FEDERALLY-FUNDED CONTRACTS:

#### MAJOR CONSTRUCTION

District 43 federally-funded major construction contracts for Federal Fiscal YTD: October 1, 2023 to July 31, 2024:

Awarded contracts: 0, totaling \$0

Total DBE commitment: \$0 (0%)

#### **ARCHITECTURAL AND ENGINEERING (A&E)**

District 43 federally-funded A&E contracts for Federal Fiscal YTD: October 1, 2023 to Current:

Awarded contracts: 0, totaling \$0

Total DBE commitment: \$0 (0%)

# STATE-FUNDED CONTRACTS AND PROCUREMENT:

Contracting and procurement awards for 4<sup>th</sup> Quarter State fiscal year have reached a total of **\$7,934,381**.

Small Business (SB) participation 21%

Disabled Veteran Business Enterprise (DVBE) participation 7%

Contracts — total awarded: \$6,953,185

SB participation: \$1,679,996 (24%)

DVBE participation: \$539,997 (8%)

Procurement — total awarded: \$981,196

SB participation: \$1,043 (0%)

DVBE participation: \$0 (0%)

### LOOK AHEAD REPORTS

Construction: <u>http://ppmoe.dot.ca.gov/des/oe/contractor-info.html</u>

A&E: <u>https://dot.ca.gov/programs/procurement-and-</u> <u>contracts/ae-contract-information</u>

# **DISTRICT 59 SMALL BUSINESS UPDATE**

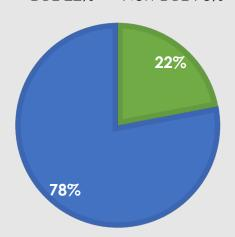


## September 2024

District 59 DBE, SB, and DVBE Participation at a glance:

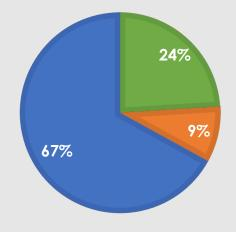


■ DBE 22% ■ Non-DBE 78%



STATE CONTRACTS AND PROCUREMENT TOTAL \$21,372,550

- ■SB 24%
- DVBE 9%
- Non-SB/DVBE 67%



# FEDERALLY-FUNDED CONTRACTS:

#### MAJOR CONSTRUCTION

District 59 federally-funded major construction contracts for Federal Fiscal YTD: October 1, 2024 to July 31, 2024:

Awarded contracts: 5, totaling \$99,000,000

Total DBE commitment: \$22,020,000 (22%)

# ARCHITECTURAL AND ENGINEERING (A&E)

District 59 federally-funded A&E contracts for Federal Fiscal YTD: October 1, 2023 to Current:

Awarded contracts: 7, totaling \$115,200,000

Total DBE commitment: \$25,124,000 (21%)

# STATE-FUNDED CONTRACTS AND PROCUREMENT:

Contracting and procurement awards for 4<sup>th</sup> Quarter State fiscal year have reached a total of **\$21,372,550**.

Small Business (SB) participation 24%

Disabled Veteran Business Enterprise (DVBE) participation 9%

Contracts — total awarded: \$11,788,133 SB participation: \$4,418,912 (38%) DVBE participation: \$462,956 (4%) Procurement — total awarded: \$9,584,416 SB participation: \$793,558 (8%)

DVBE participation: \$1,462,868 (15%)

# LOOK AHEAD REPORTS

Construction: <u>http://ppmoe.dot.ca.gov/des/oe/contractor-info.html</u>

A&E: <u>https://dot.ca.gov/programs/procurement-and-</u> <u>contracts/ae-contract-information</u>